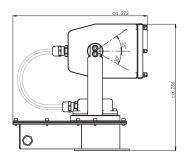
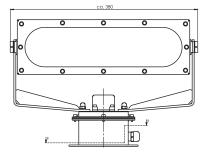
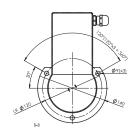




Virgo SS 192 LED R







Technical Data

Name & No.	kg	Description
Virgo SS 192 LED R	7,5	PIP 56 housing and crutch made of stainless steel, toughened soda-lime glass lens, parabolically lead coated mirror all surfaces white powdercoated RAL 9016, internal surfaces are optical matt black silikone gaskets 4 white LED modules input voltage: 24V DC illuminated area in 100m: Ø 10 m luminous flux: approx. 900 lm peak beam candle power: approx. 2,6 x 105 cd beam angle: 5°, also available with 3° or 8° light intensity in 100m: approx. 14 lx pan: continue rotating duability diode: 50.000 hours in continuous operation (manufacturer's data) certification: German Lloyd

Optical Performance

Electric Voltage	Electric Power	Peak Beam Candle Power	Range M 1 Lux	Beam Angle
24V DC	15W	2,6 x 105 cd	410 m	5°

Variations

Mounting Variations	Name	Description
Remote Control	R	searchlight mounted on electric remote control unit complete with joystick, control panel for flush console installation

Spare Parts on request

